

Overview and summary

January 2025

The local government workforce system is vast, varied and often complex, and covered by a wide variety of data collections. This collection of infographics brings the key sources together to shed light on the sector.

1.16m Council staff headcount	904k FTE (Full-time equivalent) Engl. <u>ONS QPSES</u> 2024 Q3	19% Drop in last 10 years 207k
£35.8bn Total gross council staff	Avg. full- time salary £29,300	<u>Government</u> <u>Equalities</u> <u>Office</u> 2023/24 Gender pay gap
Council Stan pay bill Engl. excl. teachers, police and fire, LGA 2024/25	86% LGA 2024 of councils set staff pay through collective bargaining	74% ^{^ONS} of council staff are female
Members of the Local Government Pension Scheme 6-8m	Adult social care workers (FTE) (FTE) in priv	Care 23/24 16% Ioyed the vate ctor
469k Council-funded teachers (FTE)	31 k Home Office 2024 Firefighters (FTE)	Excl. officers, <u>LGA</u> 2023 Police staff (FTE)



Size of the sector

January 2025

8.3k headcount in top 3 management tiers InfiniStats Mar 2024

469k

council-funded teachers (514k HC)

Department for Education (DfE), <u>Schools workforce in</u> <u>England</u> 2023/24

904k Council staff (1.2m HC)

Office for National Statistics (ONS), <u>Quarterly Public</u> <u>Sector Employment Survey</u> (QPSES) Q3 2024





40k FRS staff (45k HC)



Firefighters (**35k** HC) <u>Home Office</u> 2024



Police staff excl. officers (**74k** HC) Adult social care staff (1.4m HC)

> Skills for Care, <u>The state of the</u> <u>adult social care sector and</u> <u>workforce in England</u> 2023/24

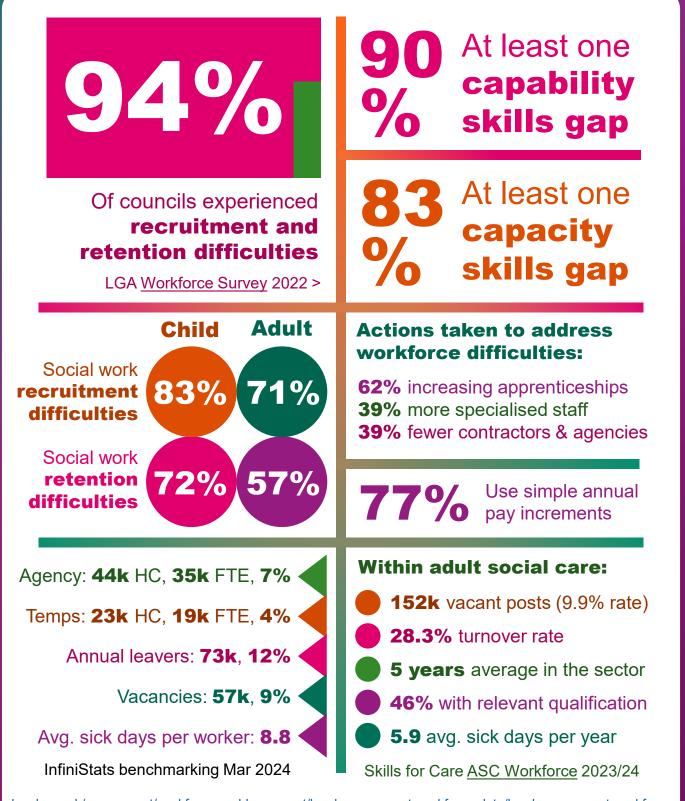
> > England HC = headcount Circle size is proportional to FTE

< LGA Police staff survey 2023



Sourcing suitable staff

January 2025

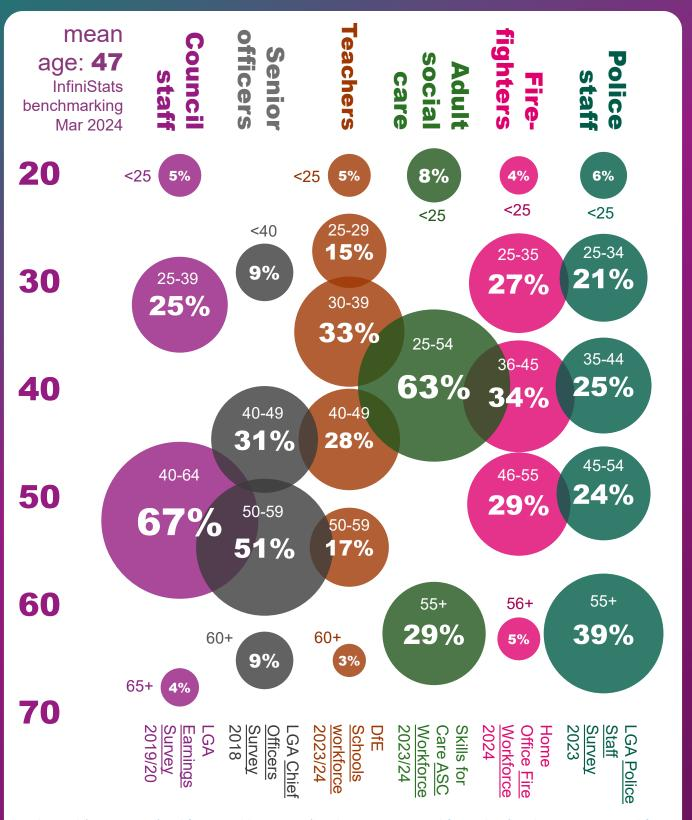


Local government workforce data Government January Staff age groups

Local

Association

2025





Local government workforce data Staff ethnicity January 2025

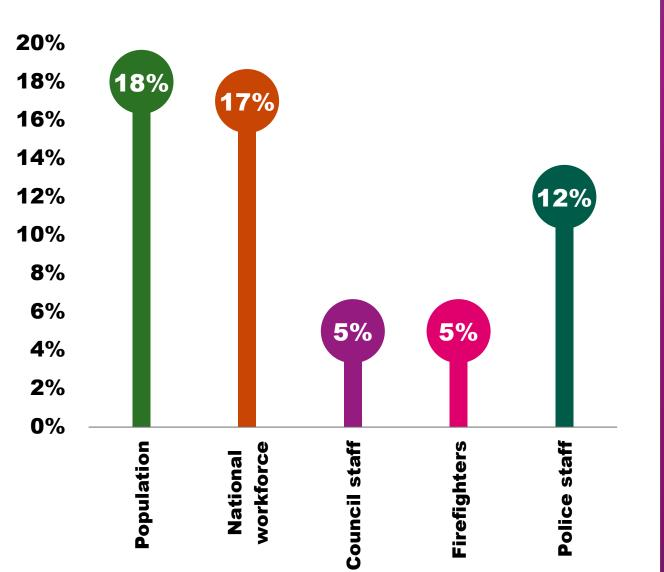
Workforce % breakdown	White	Asian	Black	Mixed	Other	Source
Population	82 %	9%	4%	3%	2%	<u>UK Census</u> 2021
National workforce	85%	8%	4%	2%	2%	<u>E&W Annual</u> <u>Population</u> <u>Survey 2022</u>
Council staff	90%	4%	4%	2%	1%	<u>LGA</u> <u>Earnings</u> <u>Survey</u> 2019/20
Council senior managers	94%	6%			LGA Chief Executives	
Council chief executives	97%	3%			<u>and Chief</u> <u>Officers</u> <u>Survey 2018</u>	
Teachers	89%	6%	3%	2%	1%	DfE Schools Workforce 2023/24
Adult social care staff	68%	11%	18%	2%	1%	<u>Skills for</u> <u>Care ASC</u> <u>Workforce</u> <u>2023/24</u>
Firefighters	95%	1%	1%	3%	1%	<u>Home Office</u> <u>Fire</u> <u>Workforce</u> <u>2024</u>
Police staff (excl. officers)	95%	3%	1%	1%	0%	LGA Police Staff Survey 2023



Staff disability status

January 2025

Percentage with a disability



Sources:

Population: <u>UK Census 2021</u>

National workforce: <u>Department for Work and Pensions</u>, <u>The employment of disabled</u> people 2024

Council staff: LGA Earnings and Demography Survey 2019/20 Firefighters: Home Office Fire Workforce 2024

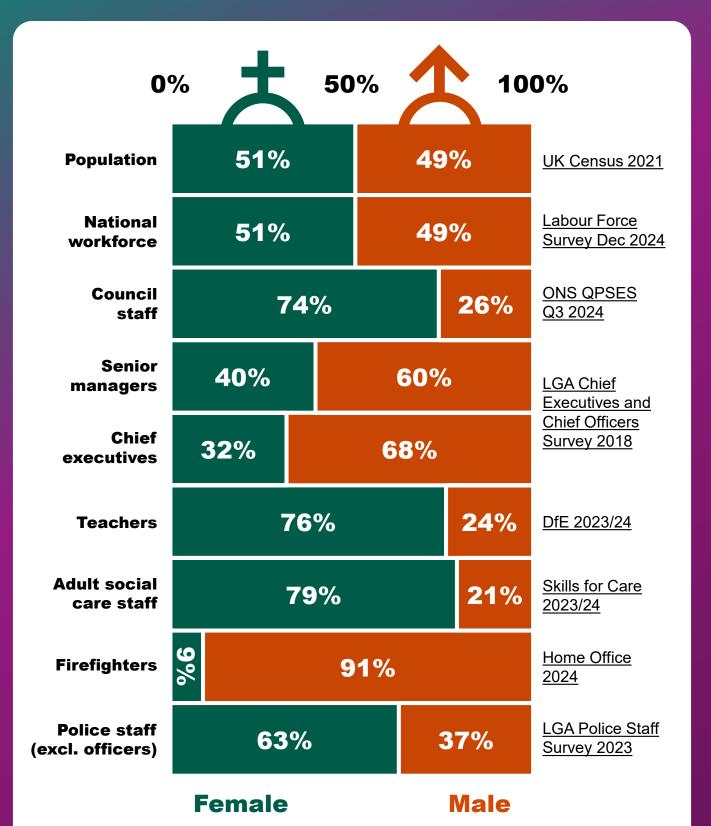
Police staff (excludes officers): LGA Police Staff Survey 2023

Note: differences in methodology, time period and substantial proportions for whom disability status is not known mean that these results should be interpreted with caution.



Gender of staff

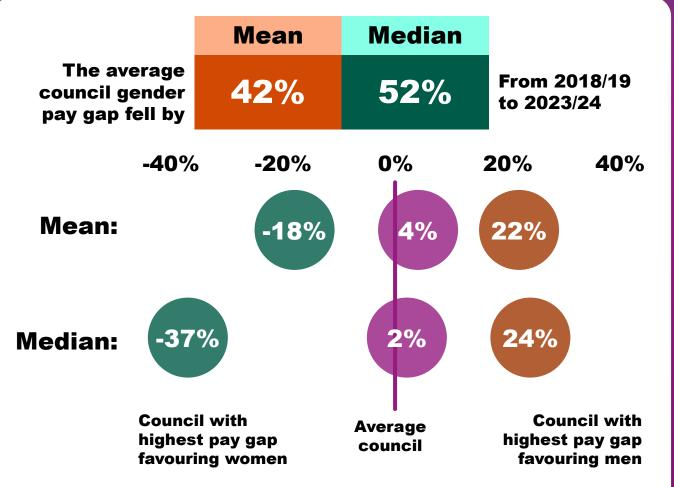
January 2025





Gender pay gap

January 2025



Breakdown of councils by pay gap status:

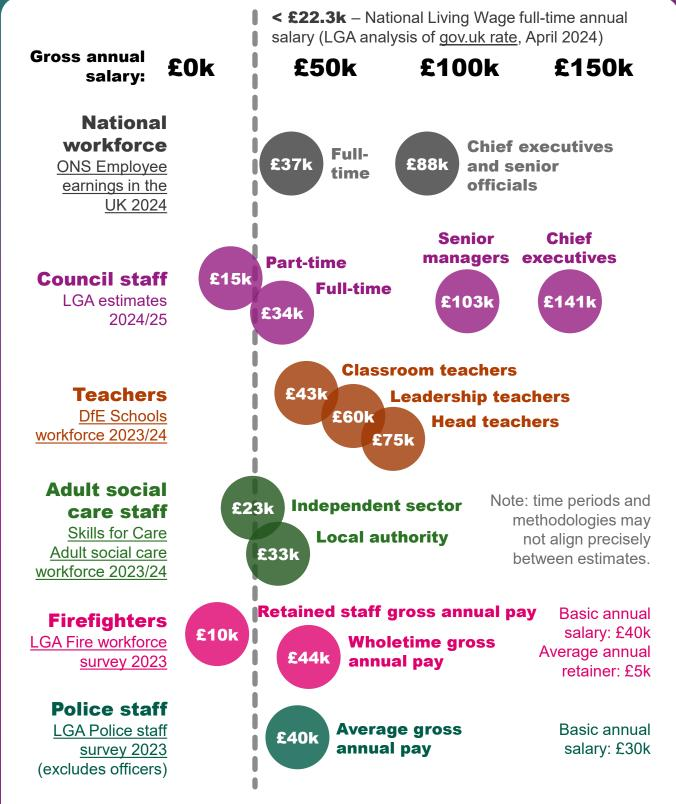
Mean:	26%	1%	74	4%	
Median:	34%	9 %	6	57%	
	Wom paid	nen more	Paid the same	Men paid more	

Source: <u>Government Equalities Office, Statutory Return, 2023/24. Available on LG Inform</u> Note: the mean gives an overall indication of the pay gap, but can be distorted by very large or small pay rates or bonuses. The median gives a good indication of a 'typical' situation, but might not pick up pay gap issues among the lowest or highest paid employees.



Average salaries

January 2025





Total pay bills

January 2025

£35.8bn

including £7.3bn

additional pay

F3-1br

(national insurance, location allowances, pension contributions, etc)

Excludes teachers and staff employed by council contractors Total gross pay bill for council staff LGA estimates 2024/25

> £1.2bn Total fire pay bill

> > LGA Fire workforce survey 2023

A £105m Pay for retained firefighters

£2.3bn

Total Gross police staff pay bill

Excl. officers

including £258m additional pay

LGA Police staff survey 2023

£35.6bn

Total adult social care pay bill

LGA analysis of <u>Skills for Care Adult</u> social care workforce 2023/24

> £1.4bn in direct payments



Collective bargaining

January 2025



82% of councils employ staff on **JNC Chief Officer conditions** 7.5k total staff across all councils

86% **NJC** spinal column apply the NJC pay 96% award of STCs employ non-91% teaching school support staff

of councils apply the

STC = single tier or county council

The National Joint Council (NJC)

for Local Government Services is the negotiating body for local government workers and includes employer and trade union representatives.

The NJC pay spine is a standardised scale of pay rates agreed by the NJC and adjusted periodically to reflect changes set out in collective agreements. Pay awards agreed by the NJC may also be applied to other staff.

'Green Book' staff are those employed within the collective bargaining framework established by the NJC, including central council staff and non-teaching schools staff, but not teachers, firefighters and others that are separately bargained, such as:

Craft workers (skilled manual labourers). The 'Red Book' is a framework negotiated by a separate JNC to cover these workers.

The Chief Officers JNC exists to negotiate pay and conditions for senior officers in councils, and there is a distinct Chief Executives JNC that applies to the most senior council staff. Source: LGA pay spine review 2024

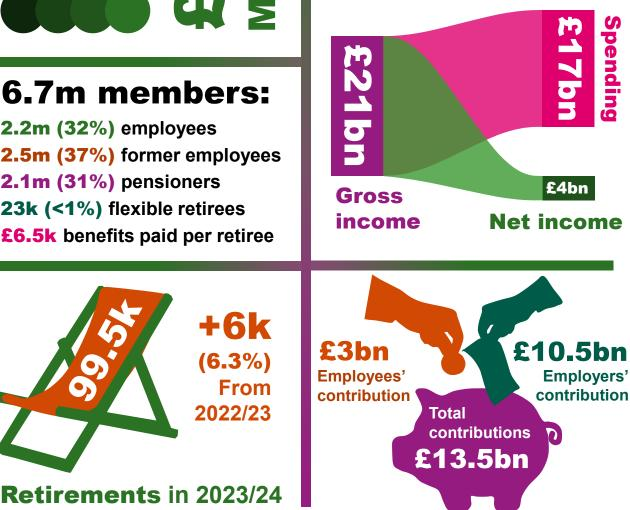


Local government workforce data January LG Pension Scheme 2025

Tarket Va 6.7m members: 2.2m (32%) employees 2.5m (37%) former employees 2.1m (31%) pensioners Gross 23k (<1%) flexible retirees income **£6.5k** benefits paid per retiree +6k

The Local Government Pension Scheme is among the largest in the UK, run by 86 local pension funds across England and Wales.

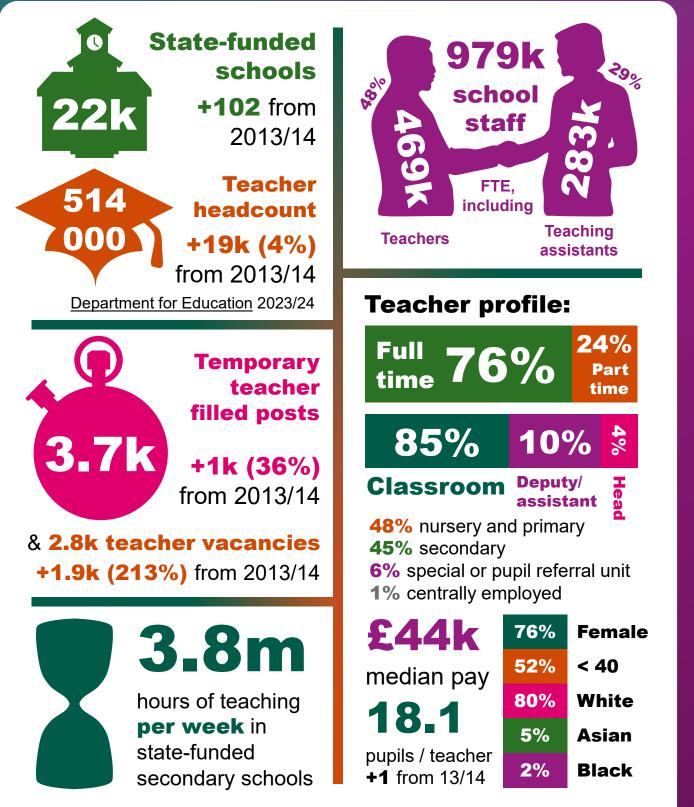
Note: these figures include some employees from outside local government who belong to the scheme. Source: Ministry for Housing, Communities and Local Government, 2023/24





Schools and teachers

January 2025





Fire and rescue staff

January 2025

	Headcount	FTE	
Fire and rescue service staff	45k	40k	% of FTE
Wholetime firefighters	23k	23k	57%
Retained firefighters	12k	20k	20%
Support staff	9k	20k	20%
Fire control staff	1k	3k	3%



average gross annual pay for firefighters

LGA Fire workforce survey 2023

)4.k

including **130k** fires

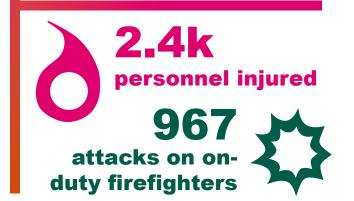
Home Office Incident statistics 2024

incidents attended in

the year ending June 2024,

Home Office Fire and rescue workforce and pension statistics 2024

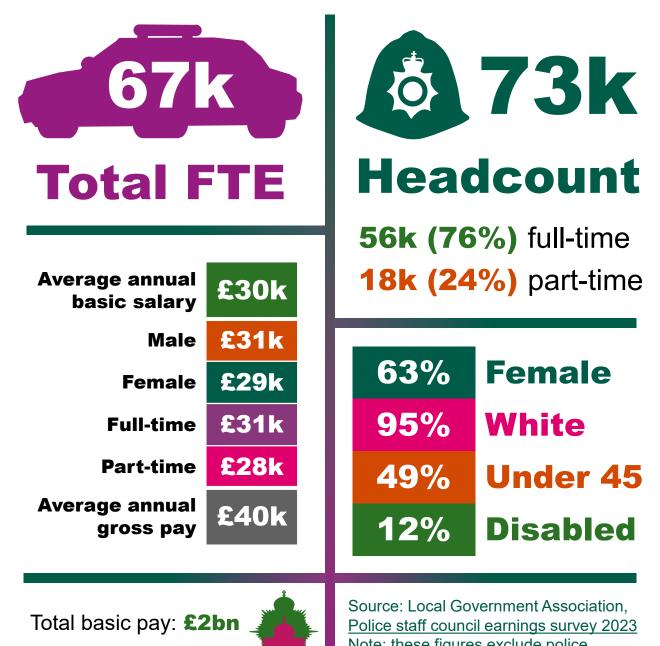
Firefighter
profile90%Male95%White ethnicity66%Aged up to 455%Disabled





Police support staff

January 2025



Additional pay: £258m

add up to Total gross pay: **£2.3bn**

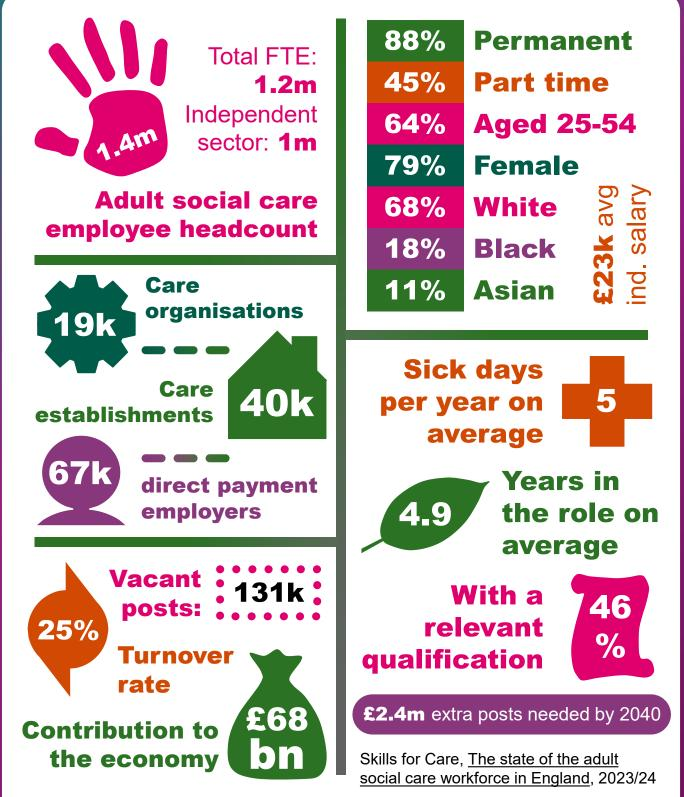


Source: Local Government Association, <u>Police staff council earnings survey 2023</u> Note: these figures exclude police officers, as officers have different pay arrangements outside the purview of local government. To access reliable statistics on the police workforce including officers, see the Home Office's <u>police workforce</u> <u>England and Wales statistics</u>



Adult social care staff

January 2025





Graphics and sources

January 2025

	Main data source(s)
1. Size of the sector	ONS <u>Quarterly Public Sector</u> <u>Employment Survey (QPSES)</u> Q3 2024
2. Sourcing suitable staff	LGA Workforce Survey 2022 InfiniStats benchmarking March 2024
3. Staff age groups	ONS <u>QPSES</u> Q3 2024 LGA <u>Earnings Survey</u> 2019/20
4. Staff ethnicity	LGA Chief Officers Survey 2018
5. Staff disability status 6. Gender of staff	DfE <u>School workforce data</u> 2023/24 Skills for Care <u>Adult social care</u> workforce 2023/24 Home Office <u>Fire workforce</u> 2024 LGA <u>Police staff survey</u> 2023
7. Gender pay gap	Government Equalities Office Statutory return 2023/24
8. Average salaries 9. Total pay bills	LGA estimates 2024/25 LGA <u>Fire workforce survey</u> 2023 LGA <u>Police staff survey</u> 2023
10. Collective bargaining	LGA Pay spine review 2024
11. LG Pension Scheme	MHCLG Local Government Pension Scheme statistics 2023/24
12. Schools and teachers	DfE <u>School workforce in</u> England 2023/24
13. Fire and rescue staff	Home Office Fire workforce statistics 2024
14. Police support staff	LGA Police staff survey 2023
15. Adult social care staff	Skills for Care <u>Adult social</u> <u>care workforce</u> 2023/24